
FALCOM PETROCHEMICAL ETF (FPETRO AB)



	1 Year		2 Years		3 Years		Since Inception	
	Fund	Benchmark	Fund	Benchmark	Fund	Benchmark	Fund	Benchmark
Cumulative Return	32.62%	26.45%	30.31%	46.14%	27.00%	15.15%	60.56%	44.80%
Standard Deviation	32.48%	26.35%	30.26%	46.04%	27.00%	15.20%	60.50%	44.77%
Sharpe Ratio	0.94	0.93	0.94	0.96	0.93	0.86	0.97	0.96
Treynor Ratio	37.50%	24.45%	42.41%	44.14%	44.83%	13.15%	98.97%	42.80%

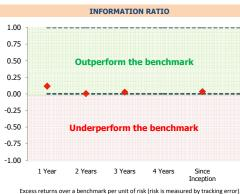
FUND FACTS


Petrochemical Index.

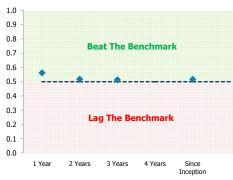
Fund Currency	Saudi Riyal			
Inception Date	10-Jul-10			
Type of Fund	Exchange Traded Fund			
Management Fee (p.a.)	0.50% of NAV			
Total Expense Ratio	1.00% of NAV			
Inception Price	SAR 20.00000			
Current Price	SAR 32.11200			
Fund Net Asset Value	SAR 12,844,808.00			
Fund Benchmark	FALCOM Petrochemical Index			
Fund Manager	FALCOM Financial Services			
Custodian	FALCOM Financial Services			
Index Provider	Tadawul (Saudi Stock Exchange			



MANAGER PERFORMANCE



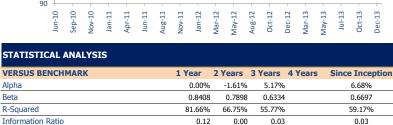




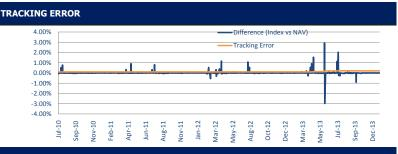
Percent of periods during which the portfolio manager outperformed the benchmark High batting average shows consistent outperformance over benchmark. Ideally >50%

For more information please call 8004298888 or visit the Website: www.falcom.com.sa

Deneminaria	27.1170		1.7770		1.50 /0		13.3370	
	1 Year		2 Years		3 Years		Since Inception	
	Fund	Benchmark	Fund	Benchmark	Fund	Benchmark	Fund	Benchmark
Cumulative Return	32.62%	26.45%	30.31%	46.14%	27.00%	15.15%	60.56%	44.80%
Standard Deviation	32.48%	26.35%	30.26%	46.04%	27.00%	15.20%	60.50%	44.77%
Sharpe Ratio	0.94	0.93	0.94	0.96	0.93	0.86	0.97	0.96
Treynor Ratio	37.50%	24.45%	42.41%	44.14%	44.83%	13.15%	98.97%	42.80%



Statistical analysis is based on the geometric mean and geometric standard deviation for respective periods.



9.41%

56.22%

1.05%

51.80%

15.94%

51.34%

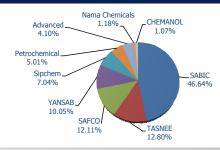
23.02%

51.67%

SECTORAL ALLOCATION

Excess Return

Batting Average



There is no guarantee that the Fund will continue to hold any particular securities or continue investing in any particular sectors. Holdings are subject to change. Investing in the Fund is not a deposit in, or an obligation of, and is not guaranteed by the Investment Manager. Past performance does not guarantee future results and the Fund remains subject to investment risk.