FALCOM SAUDI EQUITY ETF(FALCOM30 AB)



Fund Net Asset Value





SAR 50,401,200.91



Index Provider





Tadawul (Saudi Stock Exchange)

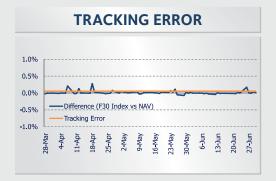
FUND OBJECTIVES

FALCOM Saudi Equity ETF aims to provide investors with long term capital appreciation and growth. The Fund passively invests in the listed Saudi equities in order to achieve the results that correspond to the performance, before fees and expenses, of the Benchmark Index.

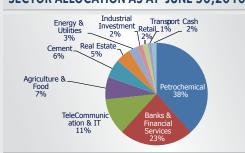
GENERAL INFORMATION Exchange Traded Fund Management Fee (p.a.) 0.50% of NAV Type of Fund 27 March 2010 Total Expense Ratio 1.00% of NAV Inception Date Saudi Riyal **Fund Currency Fund Benchmark** F30 FALCOM Saudi Equity Index Initial Unit Value SAR 20.00 Fund Manager **FALCOM Financial Services** Current NAV/Unit SAR 19.05 Custodian FALCOM Financial Services

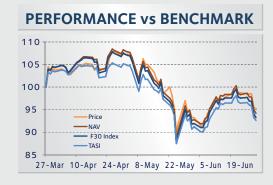
RISK AND RETURN (DAILY)

From Fund Inception	Price	NAV	F30 Index
Average Return	-0.06%	-0.07%	-0.08%
Standard Deviation	1.71%	1.79%	1.81%
Return / Risk	-0.03	-0.04	-0.05
Tracking Error		0.05%	









BASKET OF SECURITIES AS AT JUNE 30, 2010

SABIC (SABIC AB) 18.0% Al Rajhi Bank (RJHI AB) 17.3% Etihad Etisalat (EEC AB) 6.1% Savola Group (SAVOLA AB) 4.0% Saudi Telecom (STC AB) 3.8% SAFCO (SAFCO AB) 3.7% Al Inmaa Bank (ALINMA AB) 3.5% Saudi Kayan (KAYAN AB) 3.4% All Marai (ALMARAI AB) 3.0% NIC (NIC AB) 3.0% Saudi Electricity (SECO AB) 2.8%
YANSAB (YANSAB AB) 2.6%
Dar AlArkan (ALARKAN AB) 2.4%
SIIG (SIIG AB) 2.1%
Saudi Cement (SACCO AB) 1.8%
Ma'aden (MAADEN AB) 1.8%
Yamamah Cement (YACCO AB) 1.8%
SIPCHEM (SIPCHEM AB) 1.8%
Jarir Marketing (JARIR AB) 1.7%
Zain KSA (ZAINKSA AB) 1.7%

Sahara Petrochemical (SPC AB) 1.6% Bank AlBilad (ALBI AB) 1.5% Southern Cement (SOCCO AB) 1.3% Petro Rabigh (PETROR AB) 1.3% Makkah Construction (MCDCO AB) 1.2% National Shipping (NSCSA AB) 1.2% Bank AlJazira (BJAZ AB) 1.1% Jabal Omar (JOMAR AB) 1.0% Qassim Cement (QACCO AB) 1.0% Advance Polypropylene (APPC AB) 0.9%

For more information of the fund please call 800 429 8888 or visit www.FALCOM.com.sa

Disclaimer: The Fact Sheet data is as of 30 June 2010. There is no guarantee that the Fund will continue to hold any particular securities or stay invested in any particular sectors. Holdings are subject to change. Investing in the Fund is not a deposit in, or an obligation of, and is not guaranteed by the Investment Manager. Past performance does not guarantee future results and the Fund remains subject to investment risk. The information herein (other than disclosure information relating to FALCOM Financial Services and its affiliates) was obtained from various sources and we do not guarantee its accuracy. FALCOM Financial Services makes no representations or warranties whatsoever as to the data and information provided in any third party referenced source and shall have no liability or responsibility arising out of or in connection with any such referenced website.