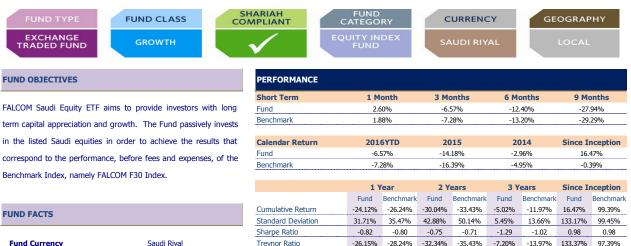
FALCOM SAUDI EQUITY ETF (FALCOM30 AB)



Fund Currency	Saudi Riyal
Inception Date	27-Mar-10
Type of Fund	Exchange Traded Fund
Management Fee (p.a.)	0.50% of NAV
Total Expense Ratio	1.00% of NAV
Inception Price	SAR 20.00000
Current Price	SAR 23.29380
Fund Net Asset Value	SAR 20,382,097.00
Fund Benchmark	F30 FALCOM Saudi Equity Index
Fund Manager	FALCOM Financial Services
Custodian	FALCOM Financial Services
Index Provider	Tadawul (Saudi Stock Exchange



STATISTICAL ANALYSIS

VERSUS BENCHMARK

Alpha

Beta

R-Squared

Information Ratio

Excess Return

Batting Average

TRACKING ERROR

1.0%

0.0%



0.00%

0.9774

99.88%

2.69%

27.67%

Statistical analysis is based on the geometric mean and geometric standard deviation for respective periods

0.16

1 Year 2 Years 3 Years 4 Years

2.43%

0.9739

97.58%

0.05

7.36%

38.22%

2.57%

0.9747

97.76%

121.24%

38.16%

Aug-14

Jan-

0.41

2.24%

0.9879

99.06%

0.06

4.60%

37.25%

May-13

Transport, 2.37%

Oct-13

Hotel &

Tourism, 1.21%

Mar-

Banks & Financial

Services, 23.92%

Petrochemical Industries, 21.95%

Cement, 7.55%

March 31, 2016

Since Inception

2.62%

0.9794

98.31%

0.35

133.30%

39.01%

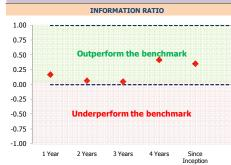
Oct-15

May-15

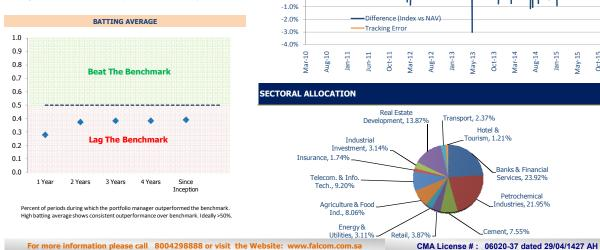
-16

Mar-





Excess returns over a benchmark per unit of risk (risk is measured by tracking error). Higher information ratio (more than or equal zero) shows better risk adjusted return



There is no guarantee that the Fund will continue to hold any particular securities or continue investing in any particular sectors. Holdings are subject to change. Investing in the Fund is not a deposit in, or an obligation of, and is not guaranteed by the Investment Manager. Past performance does not guarantee future results and the Fund remains subject to investment risk. Listed securities are valued at their closing price, underlying Murabaha transactions are valued at their value as of valuation date, other investments are valued at their book value at valuation date